

# Width Gauge and Width Control

**FE-8** 

# FE-8

The FE-8 is a modular system to measure and control the layflat width on blown film lines.

The non-contact measuring bar detects the edges of the film by two infrared sensors. In this way it calculates the layflat width. The advantage of this measuring method is that the real layflat width is registered, after the shrinking of the film. Hence the FE-8 is an important device also on lines where the bubble circumference is measured.

For a precise, non-contact measurement it is recommended that the bar is mounted close to a roll of the line. Ideally, it can be mounted between two designated rollers.



# The Basis

The measuring bar and the power box are the main components for any width measuring / control system. This unit calculates the actual width and submits the measurement data to the display unit or control system, depending on the machine configuration.



FE-8 Measuring bar



FE-8 Powerbox

# The adjustable measuring bar

A FE-8 measuring bar consists of 2 half bars. These bars can be mechanically adjusted, according to the required layflat size.



Two half bars of one size can cover up to 9 different layflat ranges.


The mounting positions are given, once the mechanical adjustment is done the measuring bar does an initialization and recognizes the size automatically. That ensures always a precise measurement without manual calibrations.

Size [mm]	Possible Settings	Layflat Range min max. [mm]	Installation Size [mm]
740 - 1190	1	20 - 300	740
	2	20 - 450	890
	3	20 - 500	940
	4	20 - 550	990
	5	20 - 600	1040
	6	20 - 650	1090
	7	20 - 750	1190
1340 - 2240	1	20 - 900	1340
	2	20 - 950	1390
	3	20 - 1150	1590
	4	20 - 1300	1740
	5	20 - 1600	2040
	6	20 - 1800	2240
2640 - 3240	1	290 - 2200	2640
	2	690 - 2600	3040
	3	890 - 2800	3240
3740 - 4340	1	550 - 3300	3740
	2	850 - 3600	4040
	3	1150 - 3900	4340

Other sizes or contact type bar on request



# Options for automatic width control



FE-8 control unit

### Lines with IBC

The FE-8 control unit comes with 2 digital outputs, which are used to control the calibration cage.

# Lines with fixed or oscillating dies

For this application the Tubair is available, which is controlled by the FE\_8 control unit. The Tubair inflates or deflates air into the bubble to reach and maintain the target size.

# Lines with continuously rotating dies

As there is no air pressure available, the FE-8 control system comes with the Blowair. This device has the same function as the Tubair but doesn't need air supply since it has a built-in air compressor. A wireless connection to the FE-8 control unit is standard with this control mode.

# Other applications

Don't hesitate to contact us if your application is different. The FE-8 has a wide range of possible interfaces which are not listed here.



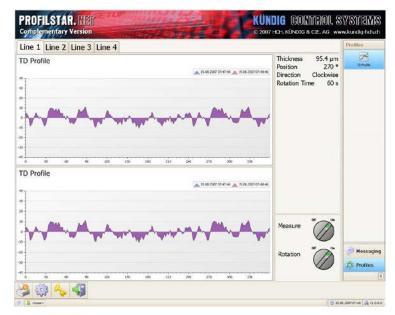
# Connections and interfaces

The FE-8 offers a wide range of connections and interfaces, on both devices Powerbox and Display unit. For a simple width measurement the Powerbox can be straight connected to the control system of the line. In case of a width control system, the FE-8 may be connected to the line if required. Both devices offer Ethernet or optional RS-422.

### **PROFILSTAR.NET**

The PROFILSTAR.NET is a complete visualization system for process optimization and quality control. Up to 16 lines, equipped with Kündig thickness gauges and / or layflat control systems, can be connected to one PROFILSTAR.NET unit.

The FE-8 can be connected by Ethernet, for existing Profilstar.NET units there is also RS-422 available.



# PCD-LINK via RS-422 or UDP/IP Ethernet

The proven PCD-LINK protocol, used for the communication between control system and any Kündig measuring device, is now available via RS-422 and also via UDP/IP Ethernet with the FE-8. So it is still compatible with existing host computers but at the same time offers a new and very cost efficient version.

Both ports can be used at the same time, for example one port for the control system and the other port to record the data.

### KCS-API and KCS-Process

For a fast and easy integration of Kündig measuring devices into Windows based control systems, we now offer a KCS-API (Application Programming Interface) in the widely used programming language C. The KCS-API is delivered as a DLL (Dynamic Link Library) and a KCS Process (Windows application) that acts as a driver.



# Technical specifications FE-8

# **Electrical interface values Powerbox**

Power supply 110 - 240 VAC, 50/60 Hz

Power consumption max. 25 VA

# Electrical interface values display unit

Power supply 24 VDC, +/- 15%

Power consumption max. 10 VA

# **Ambient temperatures**

Powerbox max. 50 °C

Measuring bar max. 70 °C

Display unit max. 60 °C

Transport and storage -40 °C bis 70 °C

### Measurement

Measurement principle Edge detection by infrared sensors

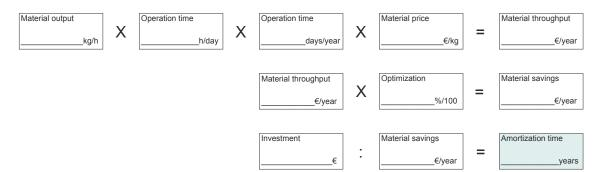
Measuring interval 100 ms

Accuracy Range < 2000mm: +/- 1mm

Range > 2000mm: +/- 0.75 % of

Range

# Calculation of amortization



# Questionnaire application technology

Company								
Address								
Zip Code	Code City			Country				
Contact person			E-mail					
Phone	9			Fax				
We a	re inter	ested in						
	<ul> <li>Online thickness ga</li> <li>Online thickness ga</li> <li>automatic profile co</li> <li>Offline system for</li> <li>film thickness</li> </ul>		uge and		Width measurement Width measurement and control Meter weight control			
Speci	ificatio	ns of existing line						
	Film width: Film thickness: Throughput: Line speed: Extrusion:  Processed materials:		Min Min Min		μm kg/h	Max Max	mm μm kg/h m/min	
			<ul><li>■ Monoextrusion</li><li>_ Components</li></ul>		<ul><li>□ Coextrusion Layers</li><li>_ Components per layer</li></ul>			
	IBC: Gusse	eted films:	□ Yes □ Yes			□ No □ No		
	Die: Haul-off: Width of roll at haul-off:		☐ Fixed☐ Fixed☐ Fixed☐			versing versing	<ul><li>□ Rotating</li><li>□ Rotating</li></ul>	
				mm				
	Rotati	on time:	Min		min	Max	min	
	Power supply: Existing measuring and control units:		VAC Hz (sir		Hz (sin	ngle phase)		
			<ul><li>☐ Thickness gauge</li><li>☐ Width measurement</li><li>☐ Meter weight control</li></ul>		rement			
	Brand existing	of ng line:						

**E-mail:** kcs@kundig-hch.ch **Fax:** +41-55-250 36 01



# KÜNDIG GONTROL SYSTEMS

The Gauge Manufacturer for Film Extrusion  $\frac{\text{SWISS}}{\text{MADE}}$ 

# Product overview

# K-300 Rotomat KT

Online thickness gauge with rotating scanner

## **KNC-400 Rotomat KT**

Online thickness gauge for sticky and sensitive films

## **KNC-600 Linear Scanner**

Online thickness gauge for cast film

# **K-NDC Rotomat KT**

Nuclear online thickness gauge for barrier films

# K-300 CF Gauge

Online thickness gauge for quality supervision

# S-50

Online thickness gauge for quality supervision

# S-100

Capacitive online thickness gauge for barrier films

# FE-8

Width measurement and control for lines with or without IBC

## **FILMTEST**

Offline measurement for quality control

# **PROFILSTAR.NET**

Visualization for quality supervision and control

# HCH. KÜNDIG & CIE. AG

Joweid Zentrum 11 CH-8630 Rüti ZH / Switzerland

Phone +41 (0) 55 250 3616 Fax +41 (0) 55 250 3601

kcs@kundig-hch.ch www.kundig-hch.ch